

On nav, display PLAYLISTS as ACTIVE state.

2. Audio Player

See pg. 7.3 for description.

3. Banner

Instructional banner. Info on how to save, create and share your experience audio.

4. Playlists Header

5. Num of Playlists

6. Search Playlists

This is a secondary search feature allowing a user to search all playlists and return results. All results are returned using the column / rows as displayed in this document.

7. Select Theme

User may sort list by Theme by selecting from drop down or click on a Theme in the list itself.

8. Keywords

Admin may moderate keywords and add to list here, so that user can click keyword and return any playlist containing keyword. On click keyword, return results containing keword in Name and/or Theme.

9. View

9. View
On click, use AJAX and JQuery to display list of tracks in list. See pg. 9 for visual description.

10. Edit PlayList

Show to owner of PlayList if log in = true. If user has one or many, display edit feature. If user has none, do not display any edit icon.

11. Play This List

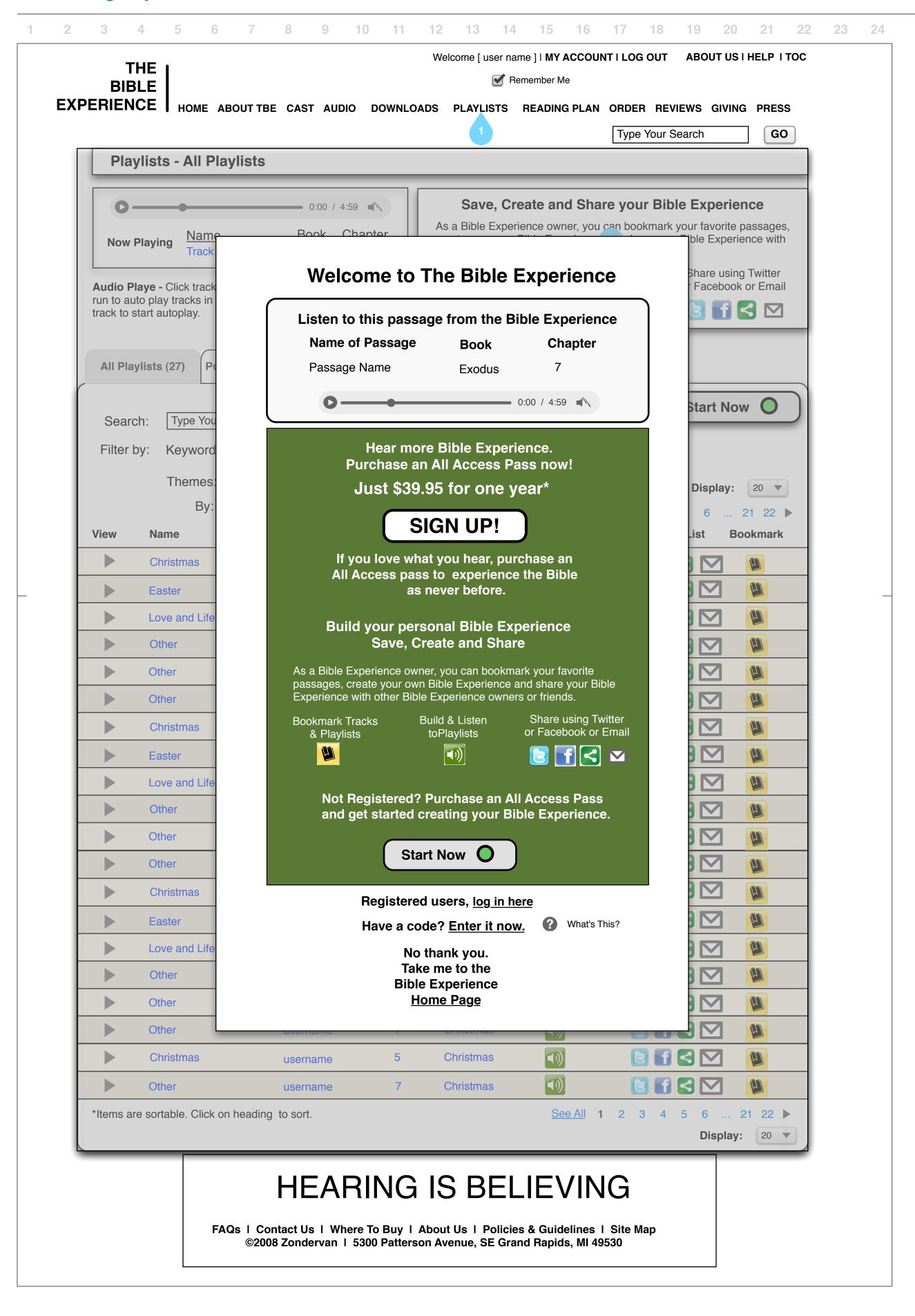
On click, play entire playlist in audio player (see item 2), first to last. End audio at end of last track played.

11. Share List

On click, play entire playlist in audio player, first to last. End audio at end of last track played.

13. Share List

Listen / Sign Up



1. PLAYLISTS page

On nav, display PLAYLISTS as ACTIVE state.

2. Audio Player

See pg. 7.3 for description.

3. Banner

Instructional banner. Info on how to save, create and share your experience audio.

4. Playlists Header

5. Num of Playlists

6. Search Playlists

This is a secondary search feature allowing a user to search all playlists and return results. All results are returned using the column / rows as displayed in this document.

7. Select Theme

User may sort list by Theme by selecting from drop down or click on a Theme in the list itself.

8. Keywords

Admin may moderate keywords and add to list here, so that user can click keyword and return any playlist containing keyword. On click keyword, return results containing keword in Name and/or Theme.

9. View

On click, use AJAX and JQuery to display list of tracks in list. See pg. 9 for visual description.

10. Edit PlayList

Show to owner of PlayList if log in = true. If user has one or many, display edit feature. If user has none, do not display any edit icon.

11. Play This List

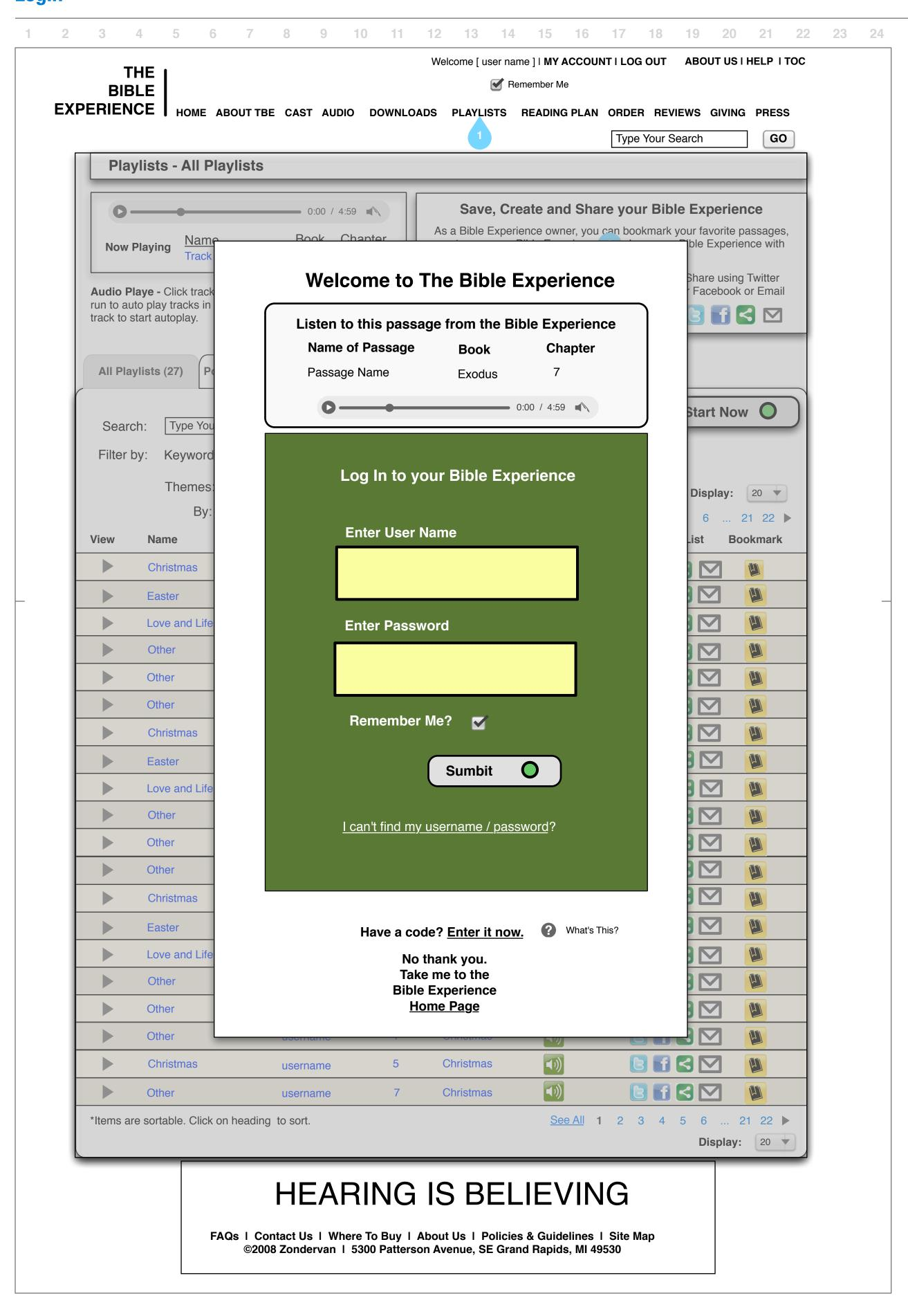
On click, play entire playlist in audio player (see item 2), first to last. End audio at end of last track played.

11. Share List

On click, play entire playlist in audio player, first to last. End audio at end of last track played.

13. Share List

Logir



1. PLAYLISTS page

On nav, display PLAYLISTS as ACTIVE state.

2. Audio Player

See pg. 7.3 for description.

3. Banner

Instructional banner. Info on how to save, create and share your experience audio.

4. Playlists Header

5. Num of Playlists

6. Search Playlists

This is a secondary search feature allowing a user to search all playlists and return results. All results are returned using the column / rows as displayed in this document.

7. Select Theme

User may sort list by Theme by selecting from drop down or click on a Theme in the list itself.

8. Keywords

Admin may moderate keywords and add to list here, so that user can click keyword and return any playlist containing keyword. On click keyword, return results containing keword in Name and/or Theme.

9. View

On click, use AJAX and JQuery to display list of tracks in list. See pg. 9 for visual description.

10. Edit PlayList

Show to owner of PlayList if log in = true. If user has one or many, display edit feature. If user has none, do not display any edit icon.

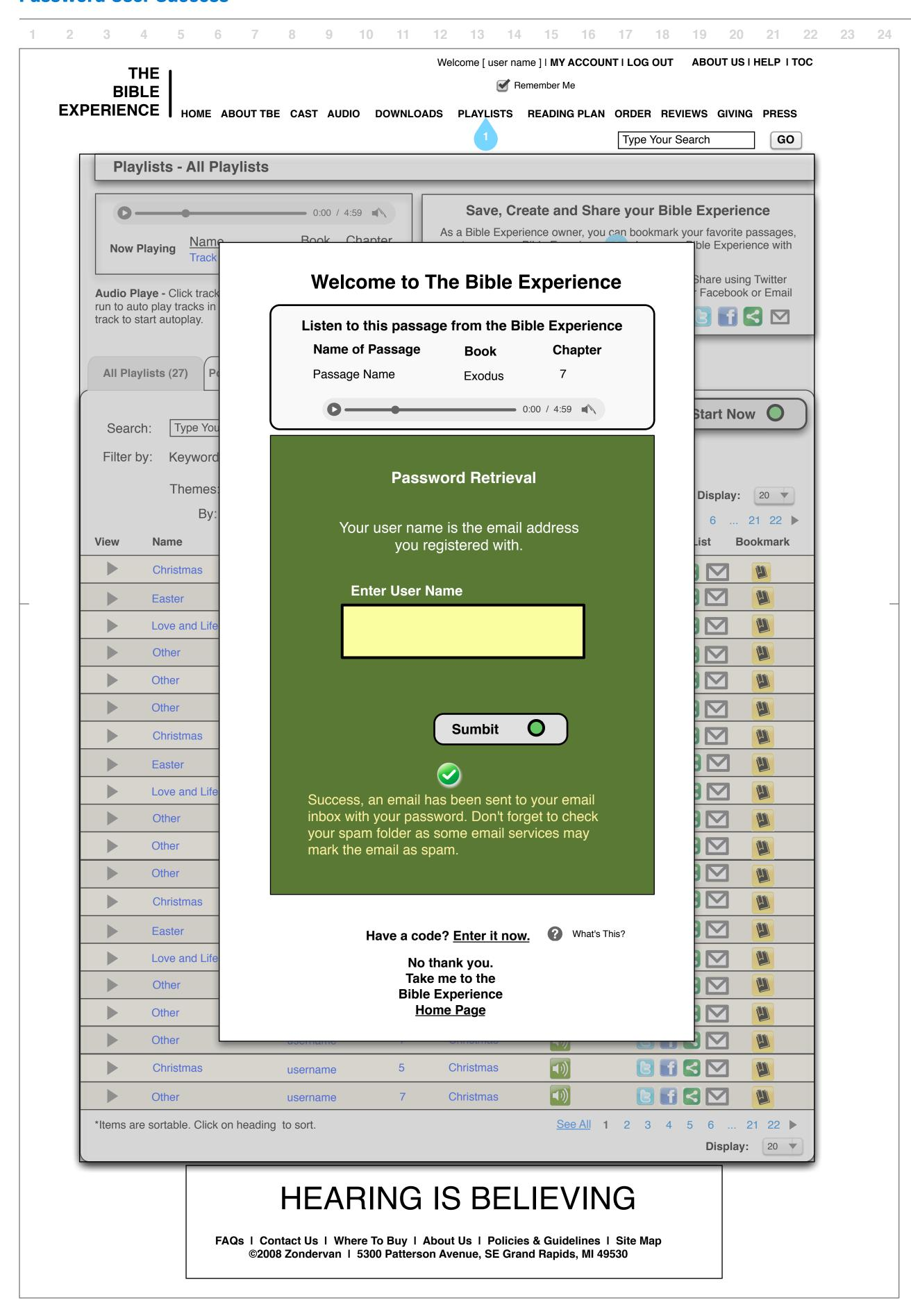
11. Play This List

On click, play entire playlist in audio player (see item 2), first to last. End audio at end of last track played.

11. Share List

On click, play entire playlist in audio player, first to last. End audio at end of last track played.

13. Share List



On nav, display PLAYLISTS as ACTIVE state.

2. Audio Player

See pg. 7.3 for description.

3. Banner

Instructional banner. Info on how to save, create and share your experience audio.

4. Playlists Header

5. Num of Playlists

6. Search Playlists

This is a secondary search feature allowing a user to search all playlists and return results. All results are returned using the column / rows as displayed in this document.

7. Select Theme

User may sort list by Theme by selecting from drop down or click on a Theme in the list itself.

8. Keywords

Admin may moderate keywords and add to list here, so that user can click keyword and return any playlist containing keyword. On click keyword, return results containing keword in Name and/or Theme.

On click, use AJAX and JQuery to display list of tracks in list. See pg. 9 for visual description.

10. Edit PlayList

Show to owner of PlayList if log in = true. If user has one or many, display edit feature. If user has none, do not display any edit icon.

11. Play This List

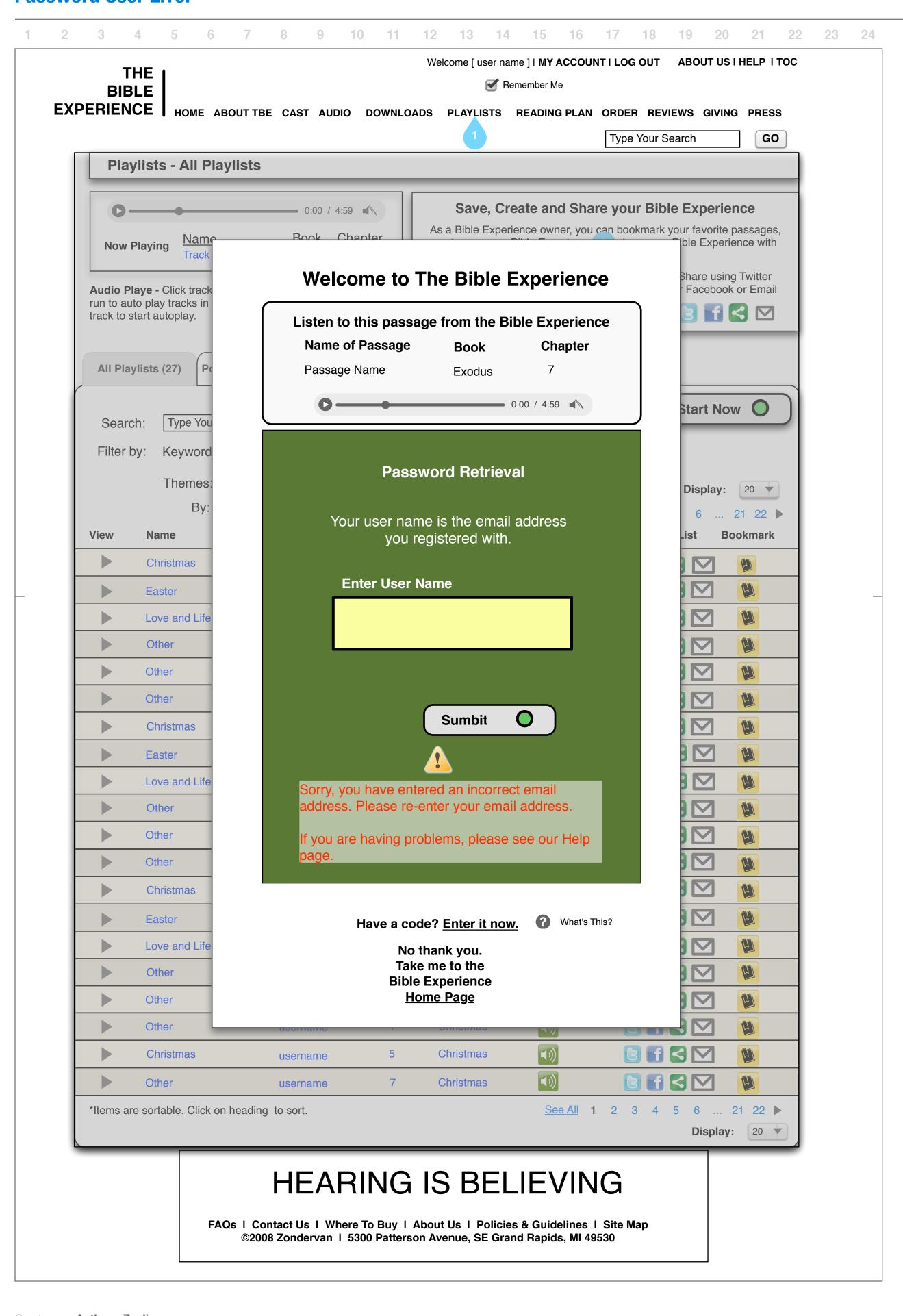
On click, play entire playlist in audio player (see item 2), first to last. End audio at end of last track played.

11. Share List

On click, play entire playlist in audio player, first to last. End audio at end of last track played.

13. Share List

Password User Error



1. PLAYLISTS page

On nav, display PLAYLISTS as ACTIVE state.

2. Audio Player

See pg. 7.3 for description.

3. Banner

Instructional banner. Info on how to save, create and share your experience audio.

4. Playlists Header

5. Num of Playlists

6. Search Playlists

This is a secondary search feature allowing a user to search all playlists and return results. All results are returned using the column / rows as displayed in this document.

7. Select Theme

User may sort list by Theme by selecting from drop down or click on a Theme in the list itself.

8. Keywords

Admin may moderate keywords and add to list here, so that user can click keyword and return any playlist containing keyword. On click keyword, return results containing keword in Name and/or Theme.

9. View

On click, use AJAX and JQuery to display list of tracks in list. See pg. 9 for visual description.

10. Edit PlayList

Show to owner of PlayList if log in = true. If user has one or many, display edit feature. If user has none, do not display any edit icon.

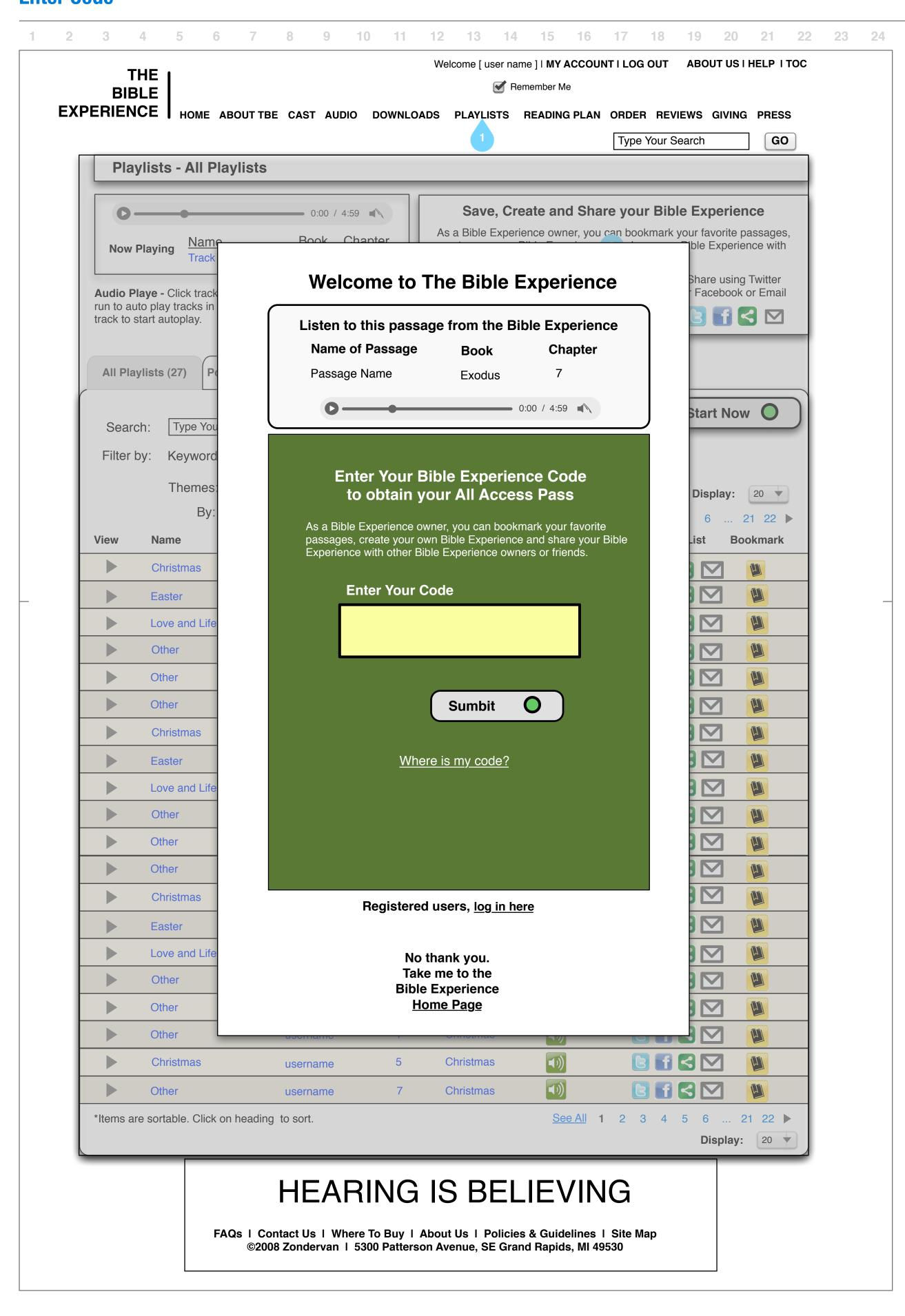
11. Play This List

On click, play entire playlist in audio player (see item 2), first to last. End audio at end of last track played.

11. Share List

On click, play entire playlist in audio player, first to last. End audio at end of last track played.

13. Share List



On nav, display PLAYLISTS as ACTIVE state.

2. Audio Player

See pg. 7.3 for description.

3. Banner

Instructional banner. Info on how to save, create and share your experience audio.

4. Playlists Header

5. Num of Playlists

6. Search Playlists

This is a secondary search feature allowing a user to search all playlists and return results. All results are returned using the column / rows as displayed in this document.

7. Select Theme

User may sort list by Theme by selecting from drop down or click on a Theme in the list itself.

8. Keywords

Admin may moderate keywords and add to list here, so that user can click keyword and return any playlist containing keyword. On click keyword, return results containing keword in Name and/or Theme.

9. View

On click, use AJAX and JQuery to display list of tracks in list. See pg. 9 for visual description.

10. Edit PlayList

Show to owner of PlayList if log in = true. If user has one or many, display edit feature. If user has none, do not display any edit icon.

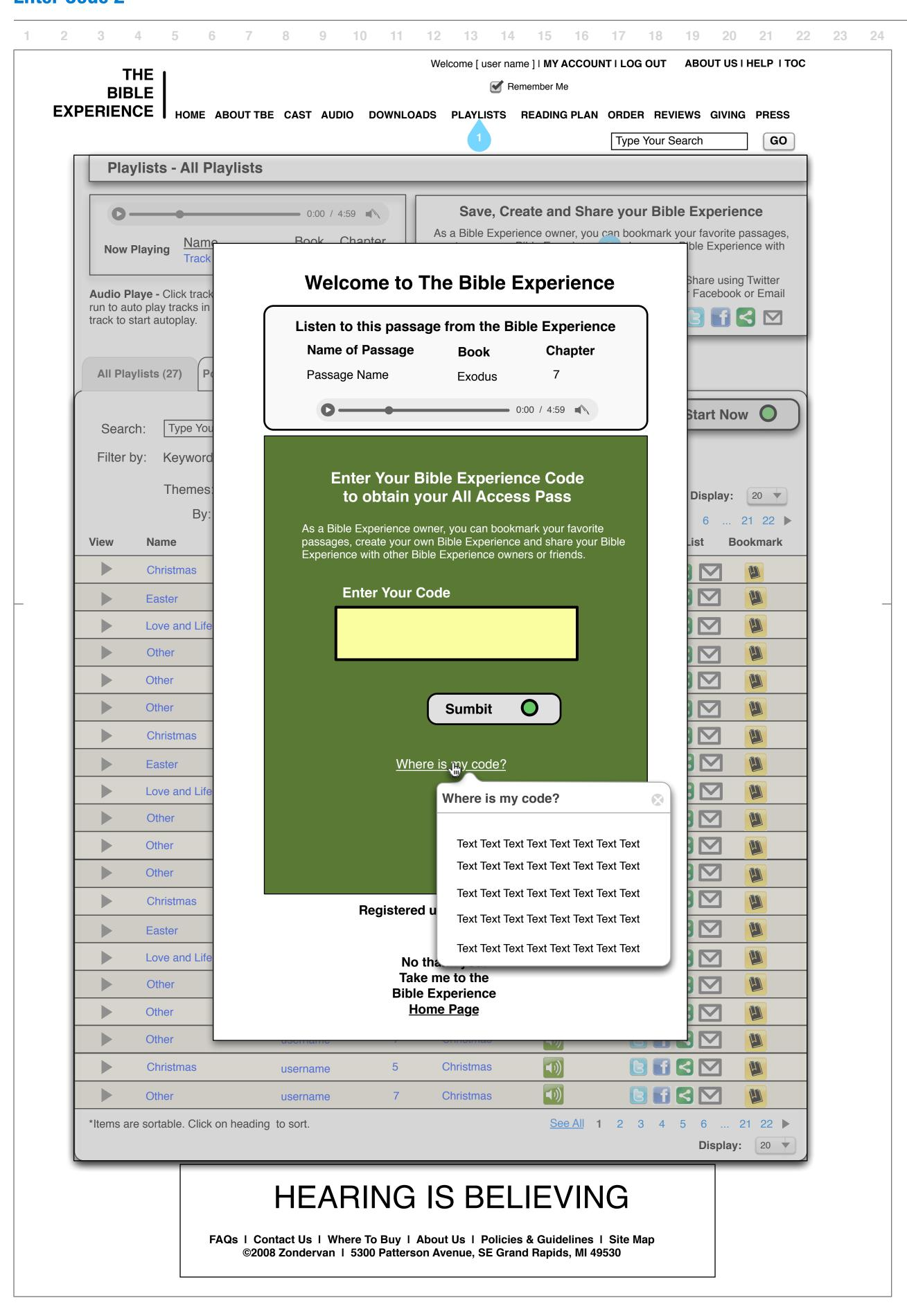
11. Play This List

On click, play entire playlist in audio player (see item 2), first to last. End audio at end of last track played.

11. Share List

On click, play entire playlist in audio player, first to last. End audio at end of last track played.

13. Share List



On nav, display PLAYLISTS as ACTIVE state.

2. Audio Player

See pg. 7.3 for description.

3. Banner

Instructional banner. Info on how to save, create and share your experience audio.

4. Playlists Header

5. Num of Playlists

6. Search Playlists

This is a secondary search feature allowing a user to search all playlists and return results. All results are returned using the column / rows as displayed in this document.

7. Select Theme

User may sort list by Theme by selecting from drop down or click on a Theme in the list itself.

8. Keywords

Admin may moderate keywords and add to list here, so that user can click keyword and return any playlist containing keyword. On click keyword, return results containing keword in Name and/or Theme.

9. View

On click, use AJAX and JQuery to display list of tracks in list. See pg. 9 for visual description.

10. Edit PlayList

Show to owner of PlayList if log in = true. If user has one or many, display edit feature. If user has none, do not display any edit icon.

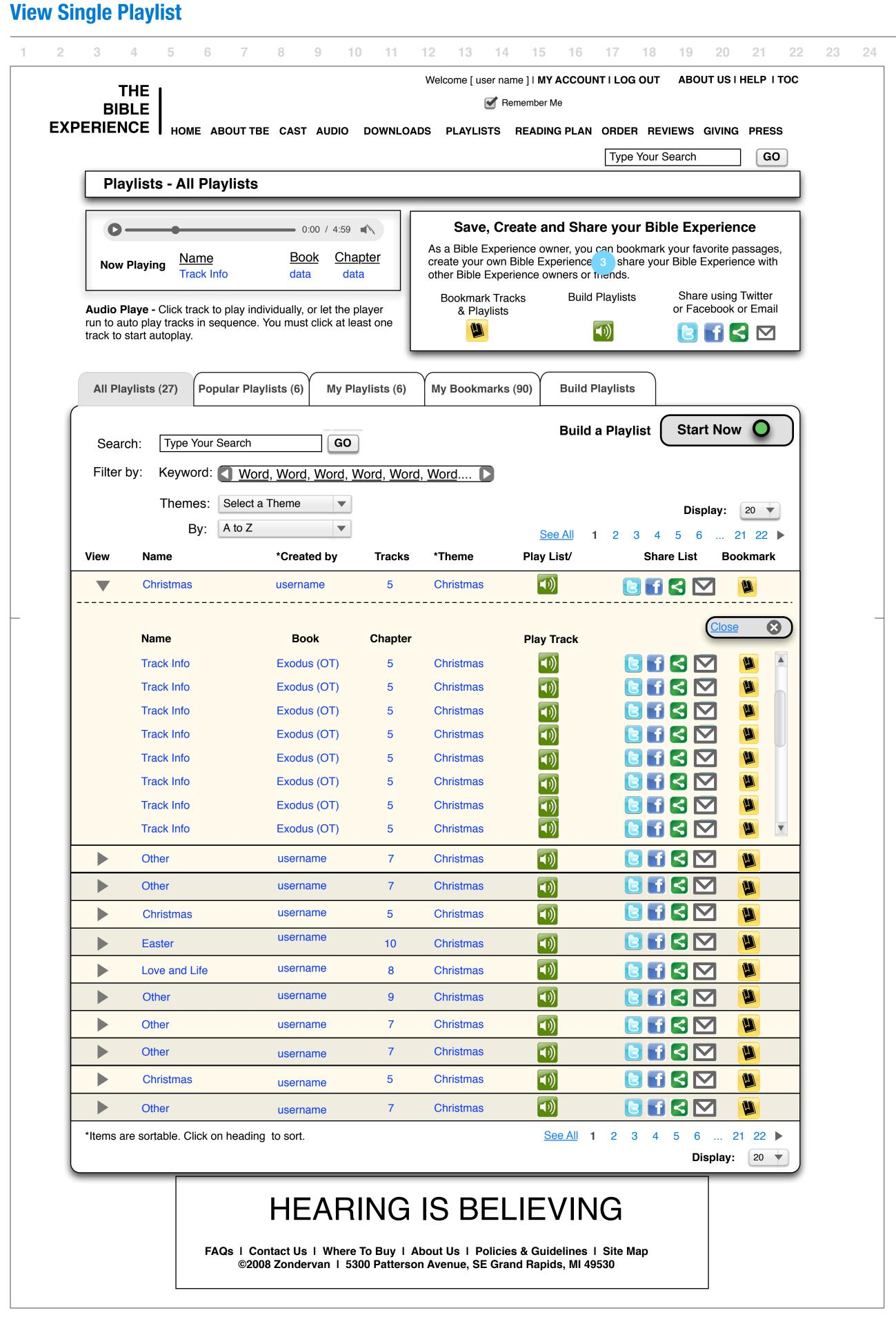
11. Play This List

On click, play entire playlist in audio player (see item 2), first to last. End audio at end of last track played.

11. Share List

On click, play entire playlist in audio player, first to last. End audio at end of last track played.

13. Share List



On nav, display PLAYLISTS as ACTIVE state.

2. Audio Player

See pg. 7.3 for description.

3. Banner

Instructional banner. Info on how to save, create and share your experience audio.

4. Playlists Header

5. Num of Playlists

6. Search Playlists

This is a secondary search feature allowing a user to search all playlists and return results. All results are returned using the column / rows as displayed in this document.

7. Select Theme

User may sort list by Theme by selecting from drop down or click on a Theme in the list itself.

8. Keywords

Admin may moderate keywords and add to list here, so that user can click keyword and return any playlist containing keyword. On click keyword, return results containing keword in Name and/or Theme.

On click, use AJAX and JQuery to display list of tracks in list. See pg. 9 for visual description.

10. Edit PlayList

Show to owner of PlayList if log in = true. If user has one or many, display edit feature. If user has none, do not display any edit icon.

11. Play This List

On click, play entire playlist in audio player (see item 2), first to last. End audio at end of last track played.

11. Share List

On click, play entire playlist in audio player, first to last. End audio at end of last track played.

13. Share List